

Proposal for a Healthcare Building Sustainability Assessment (HBSA) Method

Speakers:

Castro, M. F.¹; Mateus, R.²; Bragança, L.³

¹ University of Minho, Gimarães, Portugal

² University of Minho, Gimarães, Portugal

³ University of Minho, Gimarães, Portugal

Abstract: The healthcare building project contains different aspects from the most common projects. Mostly due to various design requirements, these buildings are rarely designed and operated in a sustainable way. Therefore, the best practices of a sustainable healthcare building design that should be taken into account: in the design phase (to support the decision to adopt solutions that contribute to building sustainability); and in the operation phase (to support users and managers in the operation and in equipment maintenance at an high level of efficiency).

In this context, the aim of this study is to present a proposal for a Healthcare Building Sustainability Assessment (HBSA) method adapted for the Portuguese context and considering the work developed so far in the standardization bodies (CEN and ISO). The most relevant building sustainability assessment tools in the context of healthcare buildings will be also analysed and compared.

Assessment methods, HBSA method, Healthcare buildings, Sustainability

1. Healthcare buildings sustainability assessment methods

In order to promote the introduction of sustainable practices in the design of healthcare buildings, several countries and building sustainability assessment bodies have published guidelines to support improved design approaches. Among them, it is possible to highlight the recommendations for healthcare projects that the Green Building Committee of the American Society of Healthcare Engineering (ASHE) published in 2002 (ASHE, 2002). This partnership between the American Hospital Associations and the United States Environmental Protection Agency, pointed out the principles of sustainable architecture that are intended to reduce waste and other impacts associated with hospitals (Roberts & Guenther, 2006). The ASHE proposes an architectural development of these recommendations in order to develop buildings capable of improving the health concerns at three scales (ASHE, 2002):

- Protecting the immediate health of building occupants;
- Protecting the health of the surrounding community;
- Protecting the health of the larger global community.

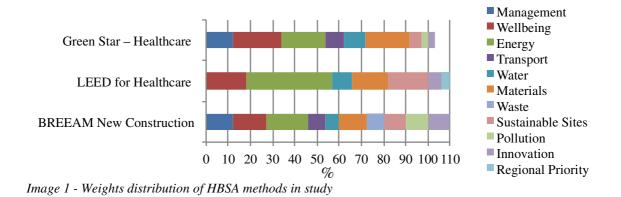
1.1. Existing methods and their characteristics

Analysing the state of art in the field of HBSA methods it is possible to identify the following: BREEAM New Construction; LEED for Healthcare; Green Star – Healthcare; and CASBEE for New Construction.

In general, the abovementioned building sustainability assessment tools have the same structure. They all have sustainability assessment categories and indicators, and allow the



calculation of a single overall score based on a set of weights. The weights are based in the relevance of each category for the sustainability of healthcare buildings and higher weights are given to indicators of greater importance (Castro, Mateus, & Bragança, 2013). BREEAM New Construction, LEED for Healthcare and Green Star – Healthcare have a similar structure and an identical weighting system. Therefore they can be compared and Image 1 shows how the weight is distributed among each sustainability category in the three HBSA methods. The final weights of CASBEE for New Construction vary, according to the final scores achieved at the level of each indicator, according to the methodology specified in the CASBEE manual.



1.2. Ongoing standardization

In the last years ISO and CEN have been very active in developing a definition for the sustainable construction concept. As a result they have been publishing the set of standards: ISO 15392; ISO/IEC TS 17021-4; ISO 20121; ISO 21929-1; ISO 21930; ISO 21931-1; ISO/TR 21932; EN 15643; EN 15942; EN 15804; EN 15978; and prEN 16309. Analysing these standards it is possible to conclude that sustainable construction does not only mean improving the environmental performance but also, and above all, seeking an optimized balance between environmental, societal and economic aspects. Within this context, Image 2 outlines the relation between the sustainability categories of the studied HBSA methods and the three sustainability dimensions (and related potential impacts), according to the division proposed by ISO/AWI 21929 (ISO TS, 2010).

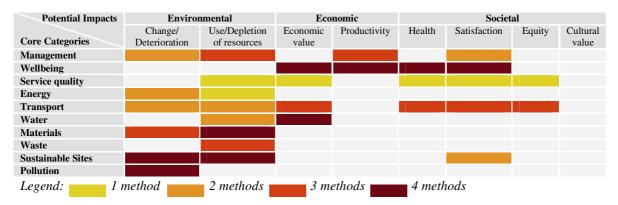


Image 2 – Relation between the potential impacts set in ISO/AWI 21929and the categories of the analysed HBSA methods



Regarding Image 2, it is possible to conclude that the environmental dimension is the one with the greater presence in all core categories. Therefore, it is possible to highlight that HBSA methods have an unbalanced consideration of core categories across the three dimensions.

2. Sustainability performance in healthcare buildings

Defining benefits, both organizational and community, that arise from sustainable building strategies is a continue challenge in healthcare area. These benefits need to be defined, quantified, and communicated and understood through the industry.

Benefits that include the concepts "less" and reduce" are always misunderstood in healthcare industry, because this industry is about people and about their wellbeing and therefore these concepts are delicate. At the same time, healthcare organizations have been implementing many efforts to achieve social benefits with implementation of improved environmental performance strategies. A lot of organizations and healthcare buildings received recognitions for these initiatives: treatment of medical waste; recycling programs, environmental improvement programs resonate with communities; reduction the consumption of energy; reduce the consumption of water; sustainable site planning; etc.

So, in this context, it is important to promote the dialogue between evidence based design and sustainable design strategies in healthcare industry. The major distinction between these two concepts is that: evidence based design is a process of investigation focused in medical and workplace outcome objectives that lead to a recommended set of built environmental strategies; and sustainable design is a process that defines a set of built environmental strategies informed by broader considerations (Hamilton, 2006). The strategies of the last one are often based and linked to larger public health, community, and societal concerns. It meets the principles of the triple bottom line: strategy and leadership.

As presented in Image 3, this "Triple Bottom Line for Health" defines the industry approach to sustainable building and operations and is the basis for the most relevant design tools and guidance documents that have been developed for the purpose of making known healthcare organizations and your designers these challenges (Robert & Guenther, 2006). However, these assumptions increase its high complexity when consider the interests of the community and the population, which can also lead to failure of the same at its misapplication. In this sense the health industry should make an effort to take into account not only the technical needs of the hospital, the patients, the environment, but also the community at large (Image 4).

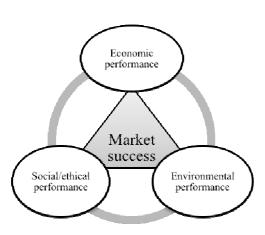


Image 3. The Triple Bottom Line for Health (Roberts & Guenther, 2006)




Image 4. Applying the Triple Bottom Line Approach at the Community Level (Roberts & Guenther, 2006)

Shepley and Baum as have been studying the conflicts between EED (Eco-Effective Design) and EBD (Evidence-Based Design) and publishing papers about these issues. They are conflicts like built larger patient room (Baum, Shepley, Rostenberg, & Ginberg, 2009b). On one hand this can promote comfort for the patient, with more space and better conditions, but it also implies more resources to construct, more consumption of water and energy conservation leads to less light and fresh air. Nevertheless, more than 50% of the experts in EED and EBD framed concepts defend that these two concepts should walk together promoting benefits to each other (Baum & Shepley, 2009).

2.1. Sustainable-effective design versus evidence-based design

Relationship between EBD and EED has already been discussed in some papers and literature reviewed (Baum, Shepley, Ginberg, & Rostenberg, 2009a), but the concept EED does not reflect all concerns that are involved on the concept of sustainable construction. So in this paper, the concept Sustainable-Effective Design (SED) is introduced to reflect the issues that should be taken into account in HBSA methods. Most discussions on EED facilities focused on how the building itself was designed to reduce harm to the natural environment, not to create a "healing environment". In this context, Image 5 reflects synergies and conflicts between EBD strategies and core categories of HBSA methods that are in study.



Image 5 - Relationship between EBD strategies and the core categories of HBSA methods



Rarely exceptions of core categories, like "Water" and "Transports", are not related with EBD strategies, and no one has "clear conflict". The majority of categories have possible or clear synergies with the issues considered in HBSA methods, and category "Service quality" is the one that has a "clear synergy". For a best analyse and understanding of this relationship, all the criteria of each category should be taken into account to effectively understand witch criteria are in par or not with the EBD strategies. In similar way, the best practices of EBD should be included in this analyse. Therefore, it is fundamental looking in for these synergies and conflicts to promote the dialogue between these two realities. One of the objectives of these methods is to help design teams in the design and construction stages and therefore it is important to combine the EBD strategies and EED facilities to achieve SED criteria and to clearly include that in HBSA methods.

In the definition of the indicators of the HBSA Portuguese method presented bellow all concerns presented in existing HBSA methods and also SED issues are considered.

3. Portuguese context

In Portugal, during 2008, the Ministry of Health developed a document that lists the recommendations and technical specifications for the healthcare buildings. This document, republished in 2012 (ACSS, 2012), has recommendations for several issues: such as architecture; facilities and equipment for water supply and drainage; electrical and mechanical systems; centralized technical management; outdoor spaces; integrated management of solid waste; maintenance; etc. Together with these documents, there are other regulations that specify the requirements of each specific space at the level of lighting, indoor air quality, temperature and ventilation. Nevertheless, in what regards to the sustainable management of the healthcare buildings there is not any document with the force of law or recommendation. In 2013, the Ministry of Health published a Guide called "Guia de boas práticas para o setor da saúde" presenting it as an instrument to promote the reduction of consumption and energy costs and water, the reduction of waste and the spread of behaviours that promote low carbon economies. This guide can be used as a tool for dissemination and outreach of best practices to all users of the buildings. The idea was to demonstrate measures requiring very low investment costs and begins to introduce such concerns in healthcare buildings (ACSS, 2013).

3.1. Proposal for a Portuguese HBSA method

There is no simple answer to the question "what makes a healthcare building sustainable?" That is because sustainability is not a single entity that can be measured and labelled. But HBSA methods have trying to answer this question. So, they need to be as comprehensive as possible, but also they need to be, simultaneously, clear and easy to use. The following Image 6 presents the indicators that should be taken into account when it comes to implementing sustainable design practices in healthcare buildings. In this structure the following information is taken into account: I) the existing HBSA methods; II) the guide published by Portuguese Ministry of Health; III) the key sustainability indicators defined by Sustainable Healthcare Architecture (Guenther & Vittori, 2013); the SED practices identified when analysing the recognised case studies; and the EBD issues discussed in literature.



Retinate change and outdoor air quality Revision (International Contention (International Contention)) Soil use and biodiversity Generation Revision Bound primary energy Revision Revision Benergy Revision Revision Revision Revision Revision	Dimensions	Categories	Indicators
Social Control Control Control Urban density Reuse of previously built or contaminated soil Use of autochthonous plants Stite Selection Heat island effect Non-renewable primary energy Renewable primary energy Energy produced locally Electricity Reuse of materials Use of centrel materials Construction Waste Reuse of noncruter Use of centrel materials Storage conditions of solid waste during the building's use phase Construction Waste Reduction of CO2 emissions Pollution Reduction of CO2 emissions Materials and health of users Accussific confort Indoor air quality Indoor air quali			Environmental impact associated with the life cycle of buildings
Factor Reuse of previously built or contaminated soil Soil use and biodiversity Ge attachthonous plants Heat island effet Heat island effet Renewable primary energy Renewable primary energy Energy Produced locally Energy Produced locally Electricity Reuse of materials Use of cercited materials Use of cercited materials Outcome and solid Waste Year Year Coating materials Storage conditions of solid waste during the building's use phase Coating materials Year Water consumption Year Water consumption Noticing energy used for each order Coating materials Houtioning energy used for each order Coating materials Year Toxicity of finishing materials Year Toxicity of finishing materials Yearerial conifort Coatidecologenet	Environmental	Chinate change and outdoor air quanty	
Soil use and biodiversity Use of autochthonous plants Site Selection Site Selection Heat island effect Non-renewable primary energy Renewable primary energy Renewable primary energy Energy produced locally Energy produced locally Electricity Rese of materials Use of crecycled materials Use of crecycled materials Use of local materials Use of continuctions of solid waste during the building's use planes Construction Vaste Use of metrals Use of consumption Use of consumption Reuse of non-potable water Reuse of non-potable water Pollution Reuse of non-potable water Reuse of non-potable water Reuse of non-potable water Reuse of non-potable water Reuse of non-potable water Reuse of non-potable water Toxic wate Pollution Reuse of non-potable water Reuse of non-potable water Reuse of non-potable water Reuse of non-potable water Reuse of non-potable water Romitoring energy used by the user materials Materials Materials and Solid water Toxicity of finishing materials		Soil use and biodiversity	
Bits Selection Site Selection Heat island effect Non-renewable primary energy Renewable primary energy Renewable primary energy Energy Energy produced locally Electricity Rese of materials Use of certified materials Use of certified materials Use of certified materials Use of certified materials Use of certified materials Use of cortal materials Use of cortal materials Use of cortal materials Use of cortal materials Use of cortal materials Outcometer Use of cortal materials Storage conditions of solid waste during the building's use phase Construction Waste Outcometer Use of non-potable water Reuse of non-potable water Reuse of non-potable water Pollution Monitoring energy used for each order Monitoring energy used for each order Monitoring energy used for each order Moreobial contanination Thermal confort Nicrobial contanination Nicrobial contanination Nicrobial confort Nicrobial confort Indoor in quality Indoor in quality Indoor ari quality			
Ferrivation Heat island effect Non-renewable primary energy Renewable primary energy Renewable primary energy Renewable primary energy Energy produced locally Renewable primary energy Electricity Renewable primary energy Electricity Renewable primary energy Interprive produced locally Renewable primary energy Materials Renewable primary energy Vise of control colally Renewable primary energy Vise of energy orduced locally Renewable primary energy Vise of mercury Vise of energy end materials Vise of control substitutes in concrete Use of control substitutes in concrete Vise of mercury Continucion Waste Continucion Waste Construction Waste Mater Reduction of CO2 emissions Rese of non-potable water Nonioring energy used for each order Monitoring energy used for cach order Nonioring energy used by the user area Noticity of finishing materials Nordering Mater construction of nord Nicoli contamination Norder confort Nicoli contaterinatelitalion in indoor spaces			
Ferry Non-renewable primary energy Energy Energy produced locally Energy produced locally Energy Energy for an energy Energy for an energy Haterials and Solid Waste Energy for an energy Materials and Solid Waste Energy for an energy Energy for an energy Energy for an energy Materials and Solid Waste Energy for an energy Energy for an energy Energy for an energy Materials Energy for an energy Mater Non-potable water Social anterials Energy used for each order Motioring energy used for each order Motioring energy used for each order Motioring energy used by the user area Enficiency of natural ventilation in indoor spaces Forkity of finishing materials Forkity of finishing materials Marcesible confort Foraid confort Hermal confort Foraid confort Social Foraid everigemental quality			
Benergy Renewable primary energy Energy Renewable primary energy Energy produced locally Reserved materials Reserved materials Reserved materials Sea of cercified materials Sea of cercified materials Materials and Solid Waste Sea of cercified materials Materials Solid avaits during the building's use plase Reserved materials Construction Waste Materials Solid waste during the building's use plase Reserved materials Construction Waste Mater Solid waste during the building's use plase Mater Solid waste during the building's use plase Mater Solid waste during the building's use plase Mater Reduction CO2 emissions Mater Reduction CO2 emissions Reservertion Solid waste during the building's use plase Solid contamination Maters Reduction CO2 emissions Reservertion Solid waste during the submitter Solid waste during the submitter Maters Reflection for anaural ventilation in indoor spaces Social Social contamination Maters Solid original ma		Energy	
Environmental Energy Energy produced locally Environmental Electricity Reuse of materials Use of recycled materials Use of crecycled materials Use of certified materials Use of certified materials Use of certified materials Materials and Solid Waste Use of certified materials Coating materials Coating materials Storage conditions of solid waste during the building's use plase Coating materials Construction Waste Coating materials Water Reuse of non-potable water Pollution Reuse of non-potable water Monitoring energy used for each order Nonitoring energy used by the user area Pollution Efficiency of natural ventilation in indoor spaces Toxicity of finishing materials Toxicity of finishing materials Microbial contamination Thermal comfort Visual comfort Indoor Environmental quality Idoor Environmental quality Equipment Accessibility opublic transport Ecossibility to public transport			
Environmental Electricity Ruse of materials Use of cecufied materials Use of cecufied materials Use of cecufied materials Use of cecufied materials Use of cecufied materials Use of cecufied materials Coating materials Coating materials Coating materials Coating materials Coating materials Construction Waste Use of mercury Toxic waste Construction Waste Pollution Reduction of CO2 emissions Pollution Monitoring energy used for each order Monitoring energy used by the user area Construction of CO2 emissions Efficiency of natural ventilation in indoor spaces Toxicity of finishing materials Monitoring energy used for each order Monitoring energy used for each order Monitoring energy used by the user area Toxicity of finishing materials Microbial contamination Toxicity of coxicity of public transport Local			
Environmental Reuse of materials Use of cercycled materials Use of cercentials Use of cernent substitutes in concrete Use of cernent substitutes in concrete Use of local materials Coating materials Construction Vaste Construction Vaste Use of mercury Toxic waste Materials Reduction of CO2 emissions Pollution Monitoring energy used for each order Monitoring energy used for each order Monitoring energy used for each order Monitoring energy used for each order Monitoring energy used for each order Monitoring energy used for each order Monitoring energy used for each order Monitoring energy used for each order Monitoring energy used for each order Monitoring energy used for det order Monitoring energy used for each order Monitoring energy used for det order Monitoring energy used for each order Monitoring energy used for det order Monitoring energy used for det order Monitoring energy used for det order Monitoring energy used for det order Monitoring energy used for det order Monitoring energy used for det order Monitoring energy used for det order Monitoring energy used for det order Monitoring energy used for det orde			
Environmental Use of certified materials Haterials and Solid Waste Use of cenent substitutes in concrete Use of local materials Coating materials Storage conditions of solid waste during the building's use phase Coatruction Waste Construction Waste Storage conditions of solid waste during the building's use phase Construction Waste Construction Waste Water Nois of mercury Toxic waste Valer consumption Reuse of non-potable water Monitoring energy used for each order Monitoring energy used for each order Monitoring energy used for tach order Monitoring energy used by the user area Efficiency of natural ventilation in indoor spaces Moritoring energy used by the user area Moritoring confort Monitoring controt Visual comfort Monitoring controt Noterobal Monitoring quality Monitoring quality Indoor air quality Noterobal Passive design Accessibility Accessibility Accessibility to public transport Accessibility Anenticis		Materials and Solid Waste	
Environmental Use of certified materials Haterials and Solid Waste Use of cenent substitutes in concrete Use of local materials Coating materials Storage conditions of solid waste during the building's use phase Coatruction Waste Construction Waste Storage conditions of solid waste during the building's use phase Construction Waste Construction Waste Water Nois of mercury Toxic waste Valer consumption Reuse of non-potable water Monitoring energy used for each order Monitoring energy used for each order Monitoring energy used for tach order Monitoring energy used by the user area Efficiency of natural ventilation in indoor spaces Moritoring energy used by the user area Moritoring confort Monitoring controt Visual comfort Monitoring controt Noterobal Monitoring quality Monitoring quality Indoor air quality Noterobal Passive design Accessibility Accessibility Accessibility to public transport Accessibility Anenticis			Use of recycled materials
Materials and Solid Waste Use of local materials Coating materials Storage conditions of solid waste during the building's use phase Construction Waste Construction Waste Use of mercury Toxic waste Toxic waste Reduction of CO2 emissions Pollution Reduction of CO2 emissions Monitoring energy used by the user area Monitoring energy used by the user area Fifticiency of natural ventilation in indoor spaces Toxicity of finishing materials Microbial contamination			
Social Conting materials Social Coating materials Storage conditions of solid waste during the building's use phase Construction Waste Use of mercury Toxic waste Water Reuse of non-potable water Pollution Monitoring energy used for each order Monitoring energy used by the user area Efficiency of natural ventilation in indoor spaces Toxic comfort and health of users Acoustic comfort Indoor Environmental quality Indoor Environmental quality Indoor Environmental quality Requestion Accessibility Accessibility to public transport Low impact mobility			Use of cement substitutes in concrete
Social Storage conditions of solid waste during the building's use phase Construction Waste Construction Waste Use of mercury Toxic waste Toxic waste Reduction of CO2 emissions Reduction of CO2 emissions Monitoring energy used for each order Monitoring energy used for each order Monitoring energy used by the user area Fefficiency of natural ventilation in indoor spaces Toxicity of finishing materials Microbial contamination Microbial contamination Thermal comfort Acoustic comfort Indoor Environmental quality Acoustic comfort Indoor Environmental quality Pasive design Local development Equipment Accessibility Accessibility to public transport			Use of local materials
Social Construction Waste Use of mercury Toxic waste Water Water consumption Reuse of non-potable water Reduction of CO2 emissions Monitoring energy used for each order Monitoring energy used by the user area Efficiency of natural ventilation in indoor spaces Toxicity of finishing materials Microbial contamination Thermal comfort Accustic comfort Indoor air quality Indoor air quality Indoor air quality Indoor air quality Pasive design Local development Equipment Accessibility Accessibility to public transport Low impact mobility			Coating materials
Social Construction Waste Use of mercury Toxic waste Water Water consumption Reuse of non-potable water Reduction of CO2 emissions Monitoring energy used for each order Monitoring energy used by the user area Efficiency of natural ventilation in indoor spaces Toxicity of finishing materials Microbial contamination Thermal comfort Accustic comfort Indoor air quality Indoor air quality Indoor air quality Indoor air quality Pasive design Local development Equipment Accessibility Accessibility to public transport Low impact mobility			Storage conditions of solid waste during the building's use phase
Social Image: Construct on the set on the			
Water Water consumption Reuse of non-potable water Pollution Reduction of CO2 emissions Monitoring energy used for each order Monitoring energy used by the user area Friciency of natural ventilation in indoor spaces Toxicity of finishing materials Microbial contamination Microbial contamination Thermal comfort Noisor of content and peak of the user area Microbial contamination Microbial contamination			Use of mercury
Water Reuse of non-potable water Pollution Reduction of CO2 emissions Monitoring energy used for each order Monitoring energy used for each order Monitoring energy used by the user area Efficiency of natural ventilation in indoor spaces Toxicity of finishing materials Microbial contamination Microbial contamination Thermal comfort Visual comfort Visual comfort Indoor air quality Indoor Environmental quality Indoor Environmental quality Passive design Local development Equipment Accessibility Accessibility to public transport Low impact mobility Amenities			Toxic waste
Social Reduction of CO2 emissions Pollution Reduction of CO2 emissions Monitoring energy used for each order Monitoring energy used for each order Monitoring energy used by the user area Efficiency of natural ventilation in indoor spaces Toxicity of finishing materials Microbial contamination Thermal comfort Visual comfort Indoor air quality Indoor air quality Indoor Environmental quality Passive design Local development Equipment Accessibility Accessibility to public transport Low impact mobility Amenities			Water consumption
Pollution Monitoring energy used for each order Monitoring energy used by the user area Monitoring energy used by the user area Monitoring energy used by the user area Efficiency of natural ventilation in indoor spaces Toxicity of finishing materials Toxicity of finishing materials Microbial contamination Thermal comfort Visual comfort Visual comfort Monitoring energy used by the user area Indoor fart Visual contamination Thermal comfort Visual comfort Indoor air quality Indoor air quality Indoor Environmental quality Indoor Environmental quality Passive design Local development Equipment Accessibility Accessibility to public transport Accessibility Amenities		Water	Reuse of non-potable water
Image: style is a style is a style is a style it is a st			Reduction of CO2 emissions
Social Efficiency of natural ventilation in indoor spaces Nicrobial contamination Nicrobial contamination Nicrobial contamination Visual comfort Notic comfort National requality Indoor air quality Indoor Environmental quality Incal development Equipment Accessibility Accessibility		Pollution	Monitoring energy used for each order
Social Toxicity of finishing materials Microbial contamination Thermal comfort Nousil			Monitoring energy used by the user area
Social Microbial contamination Normal comfort Thermal comfort Normal comfort Normal comfort Hodor air quality Acoustic comfort Indoor air quality Indoor Environmental quality Indoor Environmental quality Equipment Equipment Equipment Accessibility Accessibility to public transport Accessibility Amenities			Efficiency of natural ventilation in indoor spaces
Social Thermal comfort Accessibility Thermal comfort Notation The comfort	Social	Comfort and health of users	Toxicity of finishing materials
Social Visual comfort Accessibility Accountion Accessibility Indoor air quality Indoor Environmental quality Indoor Environmental quality <td>Microbial contamination</td>			Microbial contamination
Acoustic comfort Acoustic comfort Indoor air quality Indoor Environmental quality			Thermal comfort
Social Indoor air quality Accessibility Indoor air quality Indoor air quality Indoor air quality Indoor Environmental quality Passive design Indoor air quality Indoor Environmental quality Passive design Indoor air quality Indoor Environmental quality Passive design Indoor air quality Indoor Environmental quality Passive design Indoor air quality Indoor Environmental quality Passive design Indoor Air quality Indoor Environmental quality Indoor Environmental quality Indoor Air quality Indoor Environmental quality Passive design Indoor Air quality Indoor Air quality Indoor Environmental quality Indoor Air quality Indoor Air quality Indoor Air quality			Visual comfort
Social Indoor Environmental quality Accessibility Passive design Local development Equipment Low impact mobility Low impact mobility			Acoustic comfort
Social Passive design Local development Equipment Accessibility Accessibility to public transport Low impact mobility Amenities			· ·
Social Local development Accessibility Equipment Accessibility to public transport Low impact mobility Amenities Amenities			
Social Equipment Accessibility to public transport Low impact mobility Amenities			
Social Accessibility to public transport Low impact mobility Amenities			•
Accessibility Low impact mobility Amenities			
Accessibility Amenities		Accessibility	
Amennies			
Space distribution			
Space flevibility and adaptability Furniture		Space flexibility and adaptability	
space nextonity and adaptability			
Space adaptability Awareness and education for		Awareness and education for	
sustainability Education of occupants		sustainability	Education of occupants
Cultural Value Form and implementation			Form and implementation
Innovation Innovation of the project design		Innovation	Innovation of the project design
Economic Life cycle costs Initial cost	Economia	Life cycle costs	Initial cost
Operation costs	Leonomie	-	Operation costs

Image 6 – Proposal for HBSA Portuguese method



4. Conclusions

In the beginning, this kind of tools was called "Building Environmental Assessment Methods", and now is more appropriate to call them "Building Sustainability Assessment Methods". This is because the constant evolution and adaptation of the concept of sustainability. It is not possible to talk only about environmental without thinking about economic and societal aspects. It is fundamental not only have these other two pillars in background, but it is important to consider all of them in HBSA methods. The way of thinking about healthcare projects is starting to change and sustainability is not one more thing to think, but it needs to be present in all project stages and ideas. This is why it is important to speak about Sustainable-Effective Design (SED) practices and not only about Evidence-Based Design (EBD) or Eco-Effective Design (EED) issues. Therefore, the HBSA methods should be more and more comprehensive and not only one adaptation of the main tool of each BSA system. These methods should integrate all concerns even if there are many ways to answer to each indicator.

This raises the importance of developing a methodology that includes the indicators discussed in this paper. For that purpose, future research on sustainability assessment of healthcare buildings should be focused in finding the best assessment method and parameters to evaluate the performance at the level of each proposed indicator. At the end, it is necessary to develop a manual to guide the practical implementation of the methodology.

Acknowledgement

The authors acknowledge the Portuguese Foundation for Science and Technology for the financial support under Reference SFRH/BD/77959/2011.

References

ACSS. (2012). *Recomendações e especificações técnicas do Edifício Hospitalar* (2011 ed., pp. 1–86). Lisboa: ACSS - Administração Central do Sistema de Saúde.

ACSS. (2013). *Guia de boas práticas para o sector da saúde*. (Ministério da Saúde, Ed.) (1st ed., pp. 1–30). Lisbon: ACSS.

ASHE. (2002). Green healthcare construction guidance statement (pp. 1–7). ASHE.

Baum, M., & Shepley, M. (2009). Eco-Effective Design & Evidence-Based Design (pp. 1–63). Presented at the Cleanmed.

Baum, M., Shepley, M., Ginberg, R., & Rostenberg, B. (2009a). Eco-EflectiveDesignandEvidence-Based Design: Perceived Synergy and Conflic. *Herd*, *2*, 56–70.

Baum, M., Shepley, M., Rostenberg, B., & Ginberg, R. (2009b). *Eco-Effective Design and Evidence-Based Design: Removing Barriers to Integration* (1st ed., pp. 1–49). San Francisco: AIA Board Knowledge Committee. Castro, M. F., Mateus, R., & Bragança, L. (2013). Improving sustainability in healthcare with better space design quality. In H. Bártolo (Ed.), (Vol. 1, pp. 101–106). Presented at the SIM 2013 - International conference on sustainable intelligent manufacturing, Lisbon.

Guenther, R., & Vittori, G. (2013). *Sustainable healthcare architecture* (2nd ed.). New Jersey : John Wiley & Sons, Inc.

Hamilton, K. (2006). Four Levels of Evidence-Based Practice. AIA Journal of Architecture, 1–2. ISO TS. (2010). ISO/AWI 21929, Building Construction – Sustainability in Building Construction – Sustainability Indicators - Part 1 - Framework for the development of indicators for buildings and core indicators (2010 ed., pp. 1–31). Geneva: ISO.

Roberts, G., & Guenther, R. (2006). Environmental Responsible hospitals. In S. Marberry (Ed.), *Improving healthcare with better building design* (1st ed., pp. 81–107). Chicago: Health Administration Press.